

## Guam COVID-19 Situation Report - 236 March 12, 2020 – October 29, 2021

*55				
COVID-19 Case Count*	Total	Past 7 days	% Increase	COVID-19 Cases
COVID-19 Cases	18,151	679	3.9%	Primary Reported Residence
Confirmed cases	14,666	320	2.2%	
Probable cases	3,485	359	11.5%	
*https://wwwn.cdc.gov/nndss/conditions/coror CSTE/CDC COVID-19 case definition (August 5, 2 Summary As of October 29, 2021, there have be 19 reported on Guam. Six-hundred seventy COVID-19 were reported to DPHSS from C 320 confirmed cases and 359 probable ca were reported deceased since the last situat deaths. Confirmed cases - past 7 days: 320 ca molecular testing - 182 at GPHL, 37 at Do 30 at GMHA, two at AMC, and one at GFD Probable cases - past 7 days: 359 case testing - 150 at GRC, 137 at GPHL, 22 at A eight at ECC, five at IHP, three at SFCS, one at FDMS, one at GIAA, and one at GBHWC 202 new cases were identified through reported recent travel - the one from Japan released from isolation.	een 18,151 c -nine (679) f October 22 - ses. Eleven C tion report; f ses tested pos C, 35 at GR C, 35 at GR AMC, 19 at C at CCOG, contact tracion 607 cases	cases of COVID- new cases of October 28: OVID-19 cases totaling 238 ositive by MC, 33 at DLS, itive by antigen GFD, 10 at GPD, one at HSP, one ing. One case were reported		Number of cases   1-199   200-399   400-599   600-799   800
COVID-19 Testing on Guam**		Total	Tests reported po	
COVID-19 Tests		35,769	6,969	11.1%
Molecular Tests	24	43,689	4,086	10.1%

Serology Tests \*\*See COVID-19 Testing Breakdown for all testing definitions. New tests reported reflects the number of tests reported to DPHSS since the previous report and does not necessarily indicate the number of specimens run in the same time frame. \*\*\*7-day rolling average of positive tests as a percentage of tests

41,645 435

2,881

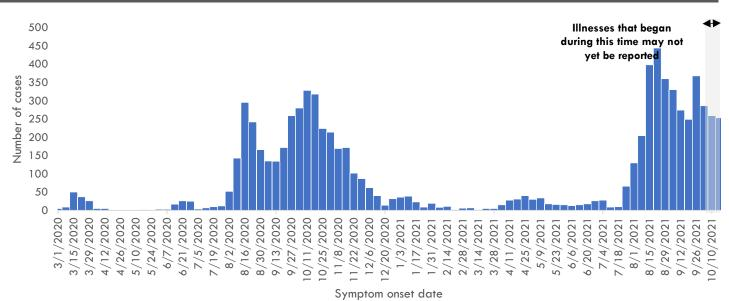
2

12.6%

0.0%

### COVID-19 cases by symptom onset date, Guam

Antigen Tests



Source: Epidemiology and Laboratory Capacity Program and Office of Epidemiology and Research, Guam Department of Public Health and Social Services Compiled by the Guam DPHSS COVID-19 Response Surveillance Team

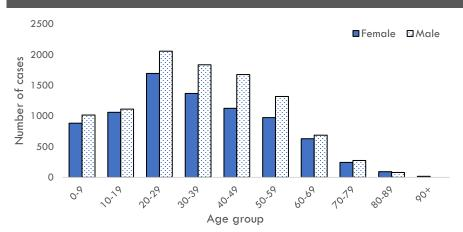


### **Guam COVID-19 Situation Report - 236** March 12, 2020 - October 29, 2021

Case Breakdown						
Status	Sex			Current isolation location		
COVID-19 deaths	238	Female	8,087	Hospital	57	
Cases in active isolation†	2,220	Male	10,063	Home	2,059	
Cases not in isolation§	15,693	Age Group		Isolation facility	50	
Civilian	17,266	0-9	1,898	Military	54	
Military service member	885	10-19	2,173	Epi-Link to COVID-19 case**		
Travel History <sup>11</sup>	711	20-29	3,748	Household contact	4,640	
US	589	30-39	3,202	Workplace contact	2,134	
Dubai	2	40-49	2,801	Community contact	1,791	
Japan	14	50-59	2,292	Healthcare contact	102	
Mexico	3	60-69	1,315	Residence		
Philippines	84	70-79	518	North	9,736	
Other	17	80-89	172	Central	4,648	
Identified in quarantine	532	90+	32	South	2,569	

Note: Data for recent cases are preliminary and are updated based on findings from case investigations. Residence unknown for 273 cases.

#### COVID-19 cases by age group and sex



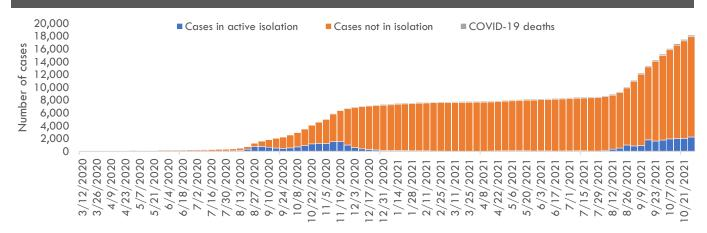
# С Л 5 R Homeless 5 Non-resident 344

† Cases that test positive for COVID-19 through follow-up molecular testing return to active isolation.

§ Cases not in isolation indicates the number of COVID-19 cases that are no longer in active isolation based on criteria outlined on page 4. Generally, the criteria assess time since COVID-19 symptom resolution and the date of their most recent positive diagnostic test to qualify for release from isolation.

¶ In the 14 days before symptom onset. Some cases traveled to more than one country. \*\* Some cases have more than one link to other COVID-19 cases.

### Number of cases in active isolation, cases not in isolation, and COVID-19 deaths, Guam



Source: Epidemiology and Laboratory Capacity Program and Office of Epidemiology and Research, Guam Department of Public Health and Social Services Compiled by the Guam DPHSS COVID-19 Response Surveillance Team



# Guam COVID-19 Situation Report - 236 March 12, 2020 – October 29, 2021

#### **COVID-19 TESTING BREAKDOWN**

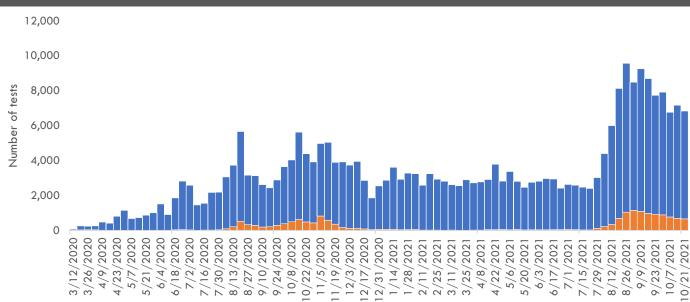
MOLECULAR TESTS	TOTAL	TOTAL POSITIVES*	NEW TESTS	NEW POSITIVES
	121,245	8,284	2,261	182
Guam Public Health Laboratory	•	•	•	-
Department of Defense	40,142	1,589	750	37
Diagnostic Laboratory Services	29,358	1,675	537	33
Guam Memorial Hospital Authority	18,267	878	228	30
Guam Regional Medical City	18,281	930	294	35
Private Clinics**	16,379	1,277	16	3
Guam National Guard Laboratory	17	0	0	0
ANTIGEN TESTS	TOTAL	TOTAL POSITIVES	NEW TESTS	NEW POSITIVES
Guam Public Health Laboratory	19,631	1,614	855	137
Private Clinics***	22,014	1,906	2,026	222
SEROLOGY TESTS	TOTAL	TOTAL POSITIVES	NEW TESTS	NEW POSITIVES
Diagnostic Laboratory Services	409	52	2	0
Department of Defense	26	2	0	0

Total tests is defined as the number of specimens with conclusive results. New tests reported today is defined as the total tests reported to DPHSS since the last Situation Report. Percent positive is defined as number of positive specimens, out of all specimens tested. Total positives is defined as the number of positive specimens.

\*Six additional confirmed cases tested positive through molecular testing at an out-of-state laboratory.

\*\*Clinics included: American Medical Center, Guam Medical Care, Guam Radiology Consultants, Dr. Sheih's Clinic, US Marshalls Service, One Love Pediatrics, and Off-Island Clinics.

\*\*\* Clinics included: American Medical Center, Central Medical Clinic, ExpressCare, IHP Medical Group, Evergreen Health Center, Cancer Center of Guam, Department of Corrections, Health Services of the Pacific, Tumon Medical Office, and Guam Medical Care.



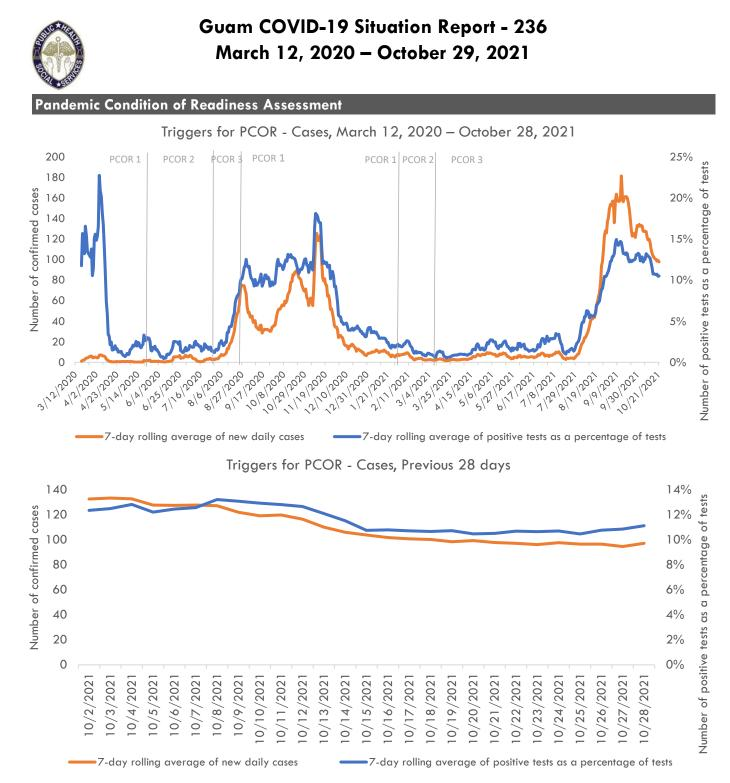
Positive Negative				
CONTACT INVESTIGATIONS	TOTAL	PAST 7 DAYS		
Contacts identified by DPHSS	20,612	109		
Contacts notified by DPHSS	8,748	1		
Contacts tested by DPHSS	7,821	46		
Cases identified through contact tracing	5,520	202		

Day of test

Note: Data for recent cases are preliminary and are updated based on findings from case investigations.

Source: Epidemiology and Laboratory Capacity Program and Office of Epidemiology and Research, Guam Department of Public Health and Social Services Compiled by the Guam DPHSS COVID-19 Response Surveillance Team

### COVID-19 testing by day of test, Guam



#### + Criteria for release from isolation

For persons with mild to moderate illness who are not severely immunocompromised:

For persons having symptoms: At least 3 days have passed since recovery defined as resolution of fever without the use of fever-reducing medications and improvement in respiratory symptoms (e.g., cough, shortness of breath) and any other symptoms attributed to COVID-19 AND at least 10 days have passed since symptoms first appeared—or since recurrent symptoms appeared—AND at least 10 days have passed since the date of their first (or most recent) positive COVID-19 diagnostic test.

For persons without symptoms: At least 10 days have passed since the date of their first (or most recent) positive COVID-19 diagnostic test assuming they have not subsequently developed symptoms since their positive test.

For persons with severe to critical illness or who are severely immunocompromised:

For persons having symptoms: At least 10 days have passed since symptoms first appeared, up to 20 days.

For persons without symptoms: At least 10 days have passed since the date of their first positive COVID-19 diagnostic test, up to 20 days.